

Gingerbread House Activity!


You will need:

- Colouring pens / pencils
- **☼** Glue stick
- **☼** Scissors
- * For Best results print on Card.

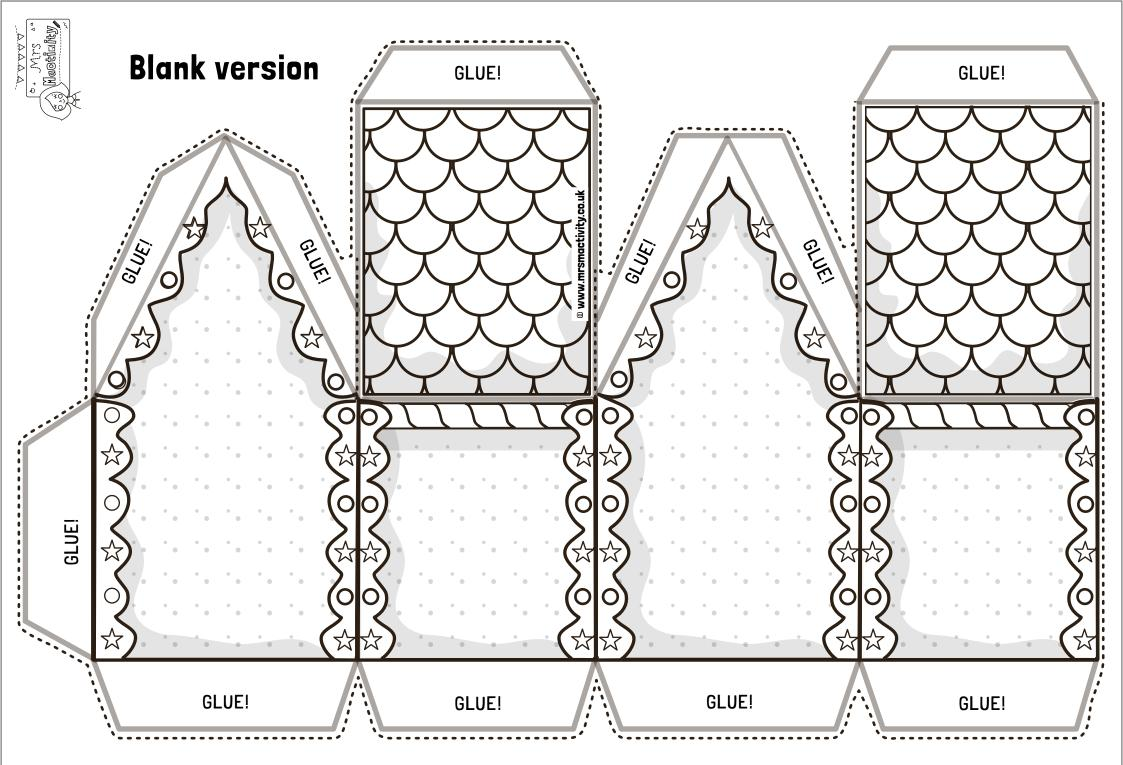
Instructions

- Get the sheet with the house on it and colour it in.
- Cut out all the dotted lines on the house.
- Fold on all the grey lines.
- Glue all the tabs and press them all together.
- S Attach the bottom panel to the bottom of the house.
- 6 Well done! Now it's ready! Make a Christmas day adventure by hanging it on your tree, or filling with gifts and sweets to give to your friends or family!






Bottom panel





Blank version

Follow all the instructions on page one. And then add your own elements below!



Make Learning Fun With... © www.mrsmactivity.co.uk